

Methacton School District (PA)

Grades 6-12 Baseline Survey -Strategic Plan



Report created by Panorama Education





Summary

Topic Description	Results
Safety	79 %
School Belonging	91%
School Climate Perceptions of the overall social and learning climate of the school.	91%
School Engagement How attentive and invested students are in school.	86%
Value of School	99%

2,119 responses





Safety

Your average



2,119 responses

How did people respond?

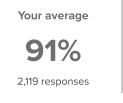
Q.1: How likely is it that someone from your school will bully you online?

Not at all likely	52%	1095
Slightly likely	27%	571
Somewhat likely	11%	227
Quite likely	7%	146
Extremely likley	3%	71

Favorable: 79%

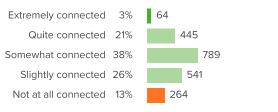


School Belonging



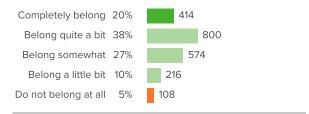
How did people respond?

 $\ensuremath{\mathbb{Q}}\xspace.1$: How connected do you feel to the adults at your school?





Q.2: Overall, how much do you feel like you belong at your school?



Favorable: 95%

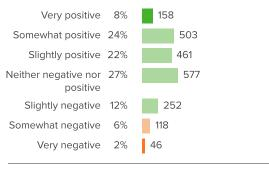
School Climate

Your average



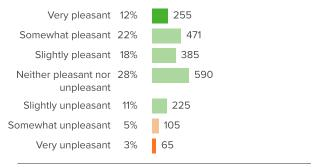
How did people respond?

Q.1: How positive or negative is the energy of the school?



Favorable: 92%

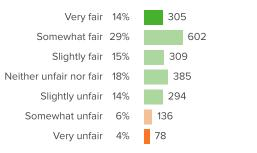
Q.2: How pleasant or unpleasant is the physical space at your school?



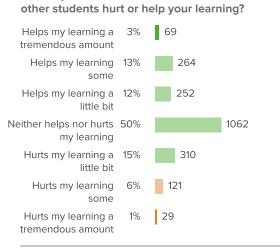
Q.4: At your school, how much does the behavior of

Favorable: 92%

Q.3: How fair or unfair are the rules for the students at this school?



Favorable: 90%

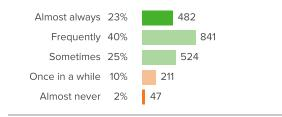


Favorable: 93%





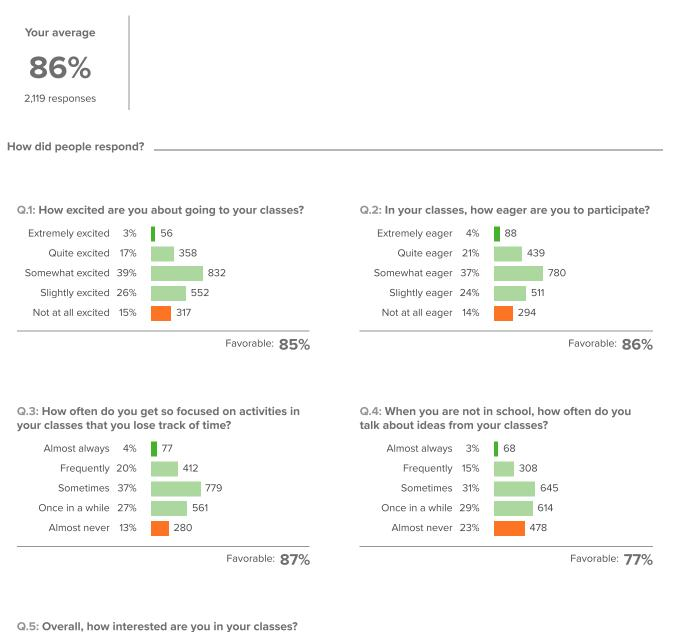
Q.5: How often do your teachers seem excited to be teaching your classes?

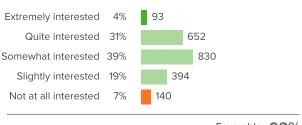


Favorable: 88%



School Engagement





Favorable: 93%

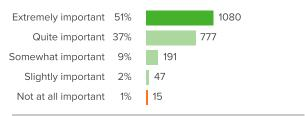


Value of School



How did people respond?

Q.1: How important is it to you to do well in your classes?



Favorable: 99%